Station 5

Thirst Quencher





Station 5 Thirst Quencher

Instructions:

- The school fountain is covered with gum and the vending machine is out of water. You're thirsty but only have the drinks in front of you to choose from. You know water is the best choice but it just isn't available.
- Review the Nutrition Facts table and ingredient list of common drinks to help you decide which one you would choose.
- Use the worksheet to answer the questions. Calculate (to the nearest teaspoon) how many teaspoons of sugar are in the drink.
 4 g sugar = 1 tsp (5 mL)

Hint: Look at the '*Choose Healthy Drinks*' Poster and the '*Healthy Drinks, Healthy Kids*' Handout.





Blended Iced Coffee Drink

Nutrition Facts Per 1 small (380 ml)						
Amount		% Daily	Value			
Calories 25	0					
Fat 11 g			17 %			
Saturated 6 + Trans 0 g		30 %				
Cholestero	l 45 mg					
Sodium 50	mg		2 %			
Carbohydra	,,,,,,, _	11 %				
Sugars 33 g						
Protein 2 g						
Vitamin A	8 %	Vitamin C	0 %			
Calcium	10 %	Iron	2 %			



INGREDIENTS

ICED COFFEE MIX (WATER, SUGAR, COFFEE EXTRACT, CARAMEL COLOUR, NATURAL & ARTIFICIAL FLAVOUR), CREAM.

CAFFEINE CONTENT: 90 mg





Mixed Berry Fruit Juice

Nutrition Per 1 packa			
Amount		% Dail	y Value
Calories 10)0		
Fat0g			0 %
Saturated 0 + Trans 0 g			
Cholestero	l 0 mg		
Sodium 15		1 %	
Carbohydr	g	8 %	
Sugars 24	3		
Protein 0.5	g		
Vitamin A	0 %	Vitamin C	100 %
Calcium	0 %	Iron	0 %



INGREDIENTS

FRUIT JUICES FROM CONCENTRATE (APPLE, GRAPE, RASPBERRY AND BLACKBERRY), NATURAL FLAVOUR, GRAPE SKIN EXTRACT, ASCORBIC ACID (VITAMIN C), CITRIC ACID.





Chocolate Milk, 1% M.F.

Nutrition Facts Per 1 cup (250 ml)					
Amount		% Daily	Value		
Calories 17	0				
Fat 2.5 g			4 %		
Saturated 1.	5 g		8 %		
+ Trans 0 g					
Cholestero	l 10 mg				
Sodium 180) mg		8 %		
Carbohydra		9 %			
Sugars 26 g					
Protein 9 g					
Vitamin A	10 %	Vitamin C	0%		
Calcium	30 %	Iron	2 %		



INGREDIENTS

이가는 지지로 가는 물건이는 것이라고, 송동물물


PARTLY SKIMMED MILK, SUGAR/GLUCOSE FRUCTOSE, COCOA, COLOUR, SALT, CARRAGEENAN, ARTIFICIAL FLAVOUR, VITAMIN A PALMITATE, VITAMIN D3.





Cola

Nutrition Per 1 can (3		s		
Amount		% Dai	ily Value	
Calories 14	10			
Fat0g			0 %	
Saturated 0	g			
+ Trans 0 g				
Cholestero	1 0 mg			
Sodium 45 mg				
Carbohydr	ate 39	g	13 %	
Sugars 39 g)			
Protein 0 g				
Vitamin A	0 %	Vitamin C	0 %	
Calcium	0 %	Iron	0 %	



INGREDIENTS

CARBONATED WATER, SUGAR/GLUCOSE-FRUCTOSE, CARAMEL COLOUR, PHOSPHORIC ACID, NATURAL FLAVOUR, CAFFEINE.


CAFFEINE CONTENT: 34 mg





Sports Drink – Ice Blast

Nutrition Facts Per 12 fl.oz (355 ml)						
Amount		% Daily	Value			
Calories 80	•					
Fat0g			0 %			
Saturated 0	g					
+ Trans 0 g	-					
Cholesterol	0 mg					
Sodium 160		7 %				
Carbohydra		7 %				
Sugars 22 g						
Protein 0 g						
Vitamin A	0 %	Vitamin C	0%			
Calcium	0 %	Iron	0 %			



INGREDIENTS


WATER, SUGAR, DEXTROSE, CITRIC ACID, SALT, SODIUM CITRATE, MONOPOTASSIUM PHOSPHATE, MODIFIED CORN STARCH, COLOUR ESTER GUM.





Sugar-free (diet) Cola

Nutrition Per 1 can (3		S	
Amount		%	Daily Value
Calories 0			
Fat0g			0 %
Saturated 0	g		
+ Trans 0 g	-		
Cholestero	l 0 mg		
Sodium 40	mg		2 %
Carbohydr	ate 0 g		0 %
Sugars 0 g			
Protein 0 g			•••••
Vitamin A	0%	Vitamin	C 0%
Calcium	0 %	Iron	0 %



INGREDIENTS

CARBONATED WATER, CARAMEL COLOUR, ASPARTAME, PHOSPHORIC ACID, POTASSIUM BENZOATE, NATURAL FLAVOURS, CITRIC ACID, CAFFEINE.


CAFFEINE CONTENT: 46 mg





Vita Water PLUS

Nutrition Per 1 bottle			
Amount		% D	aily Value
Calories 12	20		
Fat0g			0 %
Saturated 0 + Trans 0 g	g		
Cholestero	0 mg		
Sodium 0 r	ng		0 %
Carbohydr	ate 32	g	11 %
Sugars 32 g	3		
Protein 0 g			
Vitamin A	0 %	Vitamin C	150 %
Calcium	0 %	Iron	0%



INGREDIENTS

REVERSE OSMOSIS WATER, CRYSTALLINE FRUCTOSE, CANE SUGAR, ASCORBIC ACID (VITAMIN C), CITRIC ACID, NATURAL FLAVOURS, DRAGON FRUIT EXTRACT, VEGETABLE JUICE (COLOUR), MAGNESIUM LACTATE AND CALCIUM LACTATE, TAURINE, CALCIUM PANTOTHENATE (VITAMIN B5), ZINC GLUCONATE, PYRIDOXINE HYDROCHLORIDE (VITAMIN B6), CYANOCOBALAMIN (VITAMIN B12), CHROMIUM POLYNICOTINATE.





Iced Tea

Nutrition Per 1 bottle			
Amount		% Dai	ly Vaiue
Calories 16	0		
Fat0g			0 %
Saturated 0	g		
+ Trans 0 g	_		
Cholestero	l 0 mg		
Sodium 50	mg		2 %
Carbohydra	ate 43	g	14 %
Sugars 43 g			
Protein 0 g			
Vitamin A	0%	Vitamin C	0 %
Calcium	0 %	Iron	0 %



INGREDIENTS FILTERED WATER, SUGAR/GLUCOSE-FRUCTOSE, CITRIC ACID, CONCENTRATED TEA FROM TEA LEAVES, POTASSIUM CITRATE, NATURAL LEMON FLAVOUR.


CAFFEINE CONTENT: 23 mg





Energy Drink

Nutrition Facts					
Per 1 cup (24	10 ml)				
Amount		% Daily	Value		
Calories 100)				
Fat0g			0 %		
Saturated 0 g	3				
+ Trans 0 g					
Cholesterol	0 mg				
Sodium 180	mg		8 %		
Carbohydra	te 25 g		8 %		
Sugars 25 g					
Protein 0 g					
Vitamin A	0 %	Vitamin C	0 %		
Calcium	0 %	Iron	0 %		



INGREDIENTS

CARBONATED WATER, SUCROSE, GLUCOSE, TAURINE, CITRIC ACID, SODIUM CITRATE, CARAMEL COLOUR, L-CARNITINE, L-TARTRATE, CAFFEINE, POTASSIUM SORBATE, SODIUM BENZOATE, NIACINAMIDE, NATURAL AND ARTIFICIAL FLAVOUR, SUCRALOSE, SODIUM CHLORIDE, PANAX GINSENG ROOT EXTRACT, INOSITOL, D-GLUCURONOLACTONE, PYRIDOXINE HYDROCHLORIDE, RIBOFLAVIN, GUARANA SEED EXTRACT, CYANOCOBALAMIN.


CAFFEINE CONTENT (1 serving): 79 mg





Milk, 1% M.F.

Nutrition Facts Per 1 cup (250 ml)						
Amount		% Daily	Value			
Calories 11	0					
Fat 2.5 g			4 %			
Saturated 1	.5 g		8 %			
+ Trans 0 g	-					
Cholestero	l 10 mg					
Sodium 120		5 %				
Carbohydra		4 %				
Sugars 12 g						
Protein 9 g						
Vitamin A	10 %	Vitamin C	0 %			
Calcium	30 %	Iron	0 %			



INGREDIENTS

PARTLY SKIMMED MILK, VITAMIN A PALMITATE, VITAMIN D3.





Which would you choose? Everyday? Sometimes? Which would you avoid? Why? (Hints: serving size, added sugar, salt, caffeine, herbs, added nutrients, sugar substitutes)			
Caffeine W (mg) Everyd Why? why? salt, caf			· · · · · · · · · · · · · · · · · · ·
Total Sugar and Teaspoons per serving (g) 4 g = 1 teaspoon (5 mL)			
Serving			
Ingredients (list all)			
Name of Drink			

Station 5: Thirst Quencher – Worksheet



Realthy Eating Starts Here

Name of Drink	Ingredients (list all)	Serving Size	Total Sugar and Teaspoons per serving (g) 4 g = 1 teaspoon (5 mL)	Caffeine (mg)	Which would you choose? Everyday? Sometimes? Which would you avoid? Why? (Hints serving size, added sugar salt, caffeine, herbs, added nutrients, sugar substitutes)
					•





1. Which drink did you decide was the best choice? Why?

2. Which drinks contain added sugar in the ingredient list?

3. Which 3 beverages had the most added sugar per serving?

4. Which 3 beverages had the most caffeine?





Healthy Drinks, Healthy Kids

Drinks help children and youth to get the fluids they ed to keep their bodies working well.

How much do 2–18 year olds need to drink?

Different amounts of fluid are needed depending on age and gender. See the table below.

Age in years		nount of fluid to drink laily Boys
2–3	4 cups (900 mL)	
48	5 cups (1200 mL)	
9–13	6 cups (1600 mL)	7 cups (1800 mL)
14–18	7 cups (1800 mL)	10 cups (2600 mL)

Sometimes a child may need to drink more fluid. This includes; in hot weather, when they're active, or not feeling well. Talk to your healthcare provider for more information.

Everyday drinks

Water and milk can be enjoyed every day. Offer water most. Serve milk or a fortified soy beverage every day as recommended by Canada's Food Guide.



Water

Offer water during the day to meet fluid needs and to quench thirst.

- Plain water without anything added is best.
- A child can refill a personal water bottle all day long.

Milk or fortified soy beverages

Try offering milk at meals or snacks. Children and youth need 2 cups (500 mL) of milk (skim, 1%, 2%) or fortified soy beverage every day. These drinks provide protein, calcium, and vitamin D. 9–18 year olds may drink more milk to help them get the nutrients they need.



If choosing soy beverage as a milk alternative, read the Nutrition Facts table on the label and choose one that provides:

- at least 30% Daily Value (DV) of calcium and vitamin D
- less than 10 grams of sugar per 1 cup (250 mL)



• at least 6 grams of protein per 1 cup (250 mL)

Developed by Registered Dietitians Nutrition Services 607853-NFS



Sometimes drinks

hese drinks have higher amounts of sugar (natural and/or added) and may be lower in some nutrients. *Sometimes* drinks may have some nutrients, but water, milk, and fortified soy beverages are healthier choices.

Flavoured milks or flavoured fortified soy beverages

Flavoured milks and fortified soy beverages, such as chocolate, vanilla, strawberry, or other flavours have the same nutrients as milk or fortified soy beverage, but contain added sugar.

100% juice

Offer vegetables and fruit to eat instead of juice because:



- vegetables and fruit contain fibre
- 100% vegetable juice may contain added salt
- 100% fruit juice is high in natural sugars

f offering juice, limit to ½ cup (125 mL) per day.

Coconut water

Coconut water is not the same as water because it contains different amounts of minerals like sodium and potassium. Some types of coconut water have 100% fruit juice, fruit puree, or sugar added.

Plant-based beverages

Beverages made from plants such as rice, almond, coconut, oat, potato, and hemp may be fortified or enriched with calcium and vitamin D. These are not considered a milk alternative like fortified soy beverage because they are much lower in protein and energy than cow's milk.

If offering a plant based beverage, read the Nutrition Facts table on the label and choose one that provides:

- at least 30% Daily Value (DV) of calcium and vitamin D
- less than 10 grams of sugar per 1 cup (250 mL)
- at least 6 grams of protein per 1 cup (250 mL)

Drinks to limit

These drinks are not healthy choices because they are low in nutrients, high in sugar and/or fat, and may contain caffeine or sugar substitutes.

Fruit drinks, iced tea, pop, or slushes

These drinks may be high in added sugars or contain sugar substitutes. A fruit "ade", "beverage", "cocktail", "drink", or "punch", may have little or no actual fruit juice.

Iced tea, pop and slushes may contain caffeine. Pop has acids in it that can weaken tooth enamel.



Vitamin waters

Vitamin waters are flavoured waters with added vitamins, minerals, caffeine, herbs, sugars or sugar substitutes. Healthy food and drinks contain the same vitamins and minerals added to these drinks. Choosing healthy food will provide these nutrients, plus many more.



Sports drinks

Sports drinks contain sugar, added sodium, and stassium. They are not needed for most activities. **Water is the best choice during and after regular activity.** For information on when a sports drink might be needed and how to choose one, go to <u>www.healthyeatingstartshere.ca</u> and search for: "Sports Nutrition".



Energy drinks

Energy drinks are **not recommended** for children and youth because of their high levels of caffeine and sugar, as well as other added ingredients, such as vitamins and herbs. For more information visit <u>www.healthyeatingstartshere.ca</u> and search for: "The Energy Drink Buzz".



Specialty coffee and tea drinks

Many hot and cold coffee or tea drinks are made with flavoured milk, cream or whipped topping, and syrups, making them higher in fat and sugar. They may also contain caffeine or sugar substitutes.



How to choose a drink

When choosing a drink look for one with;

- no added sugars,
- no caffeine,
- no sugar substitutes,
- lower amounts of naturally occurring sugars.

Sugar

A child who drinks lower sugar drinks has less risk of tooth decay and unhealthy weight. Children and youth at an unhealthy weight may have a higher chance of getting some types of cancers, heart disease, or type 2 diabetes.

Choose healthy foods and drinks instead of drinks with higher amounts of natural or added sugar. Some names for sugar on the drinks' ingredient list are:

- cane juice/extract
- corn syrup/solids
- dextrose
- maltose

molasses

honey

liquid sugar

- fructose
- fruit juice, purées and concentrates
- sucrosesyrup
- glucose

Caffeine

.

Caffeine is found in coffee-based drinks, energy drinks, tea, iced tea, pop, and other drinks. Some side effects of caffeine are; nervousness, faster heart rate, and problems sleeping. Choose drinks without caffeine. Caffeinated drinks are often high in sugar and low in nutrients. Visit

<u>www.healthycanadians.gc.ca</u> and search for "Caffeine and Kids" for more information.

Sugar substitutes

Drinks sweetened with sugar substitutes often have few nutrients and may take the place of healthy food and drinks. Sugar substitutes are not recommended for children unless a healthcare provider suggests them. Some names of sugar substitutes on the drinks' ingredient list are:

- acesulfame potassium stevia
- aspartame
- sucralose
- polydextrose
- xylitol
- sorbitol

Read the product label

se the ingredient list and Nutrition Facts table to compare drinks.

Ingredient list:

Check the ingredient list to see if there is added sugar, caffeine, or sugar substitutes. Ingredients are listed in order of what was used the most to what was used the least to make the product.

Ingredients: carbonated water glucose-fructose sugar, sodium citrate, caffeine

Nutrition Facts table:

Read the Nutrition Facts table to find the serving size and the grams of sugar in the serving. Grams of sugar include naturally occurring and/or added sugars. 4 grams of sugar is about 1 tsp of sugar.

Nutrition Fac	cts	
Amount	% Daily Value	
Calories 140		
Fat 0 g	0 %	
Saturated 0 g	0 %	
+ Trans 0 g		
Cholesterol mg		
Sodium 20 mg	1 %	
Carbohydrate 35	g 12 %	
Fibre 0 g	0 %	
Sugars 35 g		
Protein 0 g		
Vitamin A	0 %	
Vitamin C	100 %	
Calcium	0 %	
Iron	0 %	

Compare products and choose the one with less sugar. The drink above has 35 grams or about 9 tsp of sugar in 1 cup (250 mL).

Did you know?

Did you know?			
Drink	Tsp or grams of sugar		
	Water Any size = 0 tsp or 0 grams		
	Milk 250 mL (1 cup) = 3 tsp or 12 grams (natural sugar)		
	Fruit drink 591 mL bottle = 18 tsp or 72 grams		
	Vitamin water 591 mL bottle = 8 tsp or 32 grams		
	Sports drink 710 mL bottle = 10 tsp or 40 grams		
	Energy drink 473 mL can = 14 tsp or 56 grams		
	Iced coffee drink 414 mL = 12 tsp or 48 grams (natural and added sugar)		

Healthy Drinks Healthy Kids

Page 4 of 4

607853-NFS

This is general information and should not replace the advice of your health professional. Alberta Health Services is not liable in any way for actions based on the use of this information. This handout may be reproduced without permission for non-profit education purposes. This handout may not be changed without written permission from NutritionResources@albertahealthservices.ca. © Alberta Health Services (Nov 2016)